



It is our goal, at Advanced Elements, to develop new and unique paddlesports products that enhance our customers' outdoor experience. Our focus is on designing and manufacturing "Inflatable kayaks with cutting edge technology". We are deep rooted in product development with patented technology, and heavily focused on customer service. Our kayaks incorporate many different materials and components and deliver high performance at a very reasonable price. We are the makers of the FireFlyTM, LagoonTM, AdvancedFrame®, StraitEdgeTM, and AirFusionTM kayaks, as well as the StraitEdgeTM Canoe and the Hula11 high-pressure StandUp Paddleboard.

The AdvancedFrame® Kayaks are a hybrid of a folding frame kayak and an inflatable kayak. Its bow slices through water like a knife and rivals the tracking of hard-shell kayaks. The stern acts as a skeg increasing the tracking performance. The Lagoon ™ kayaks are durable and lightweight with built-in rigid forms that increase performance. The AirFusion ™ kayak is a narrow beam kayak with a frame and airtube construction resulting in impressive hull speed. You can take our inflatables with you anywhere in the world and no roof rack is needed! Pack it into a remote wilderness area and paddle where no one has paddled before. Simply inflate with a foot pump and hit the water in minutes.

Our Friday Harbor line of boats is designed to meet the needs of recreational users at very attractive price points. These models are built with an abundance of features for performance, and fun.

Please visit our website for more information or to find a dealer near you.

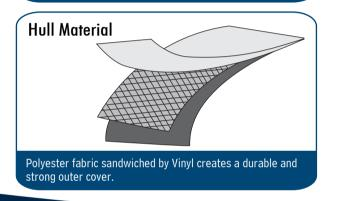
TABLE OF CONTENTS


Advanced Elements Design	3
Choosing Your Kayak - Specifications and Features	4
FireFly™ and Lagoon™ FireFly™ Kayak	6
Lagoon 1™ Kayak	
Lagoon 2™ Kayak	
$AdvancedFrame^{ ext{@}}$	
AdvancedFrame® Sport	9
AdvancedFrame® Kayak	
AdvancedFrame® Expedition Kayak	
AdvancedFrame® Convertible Kayak	12
AirFusion™ Kayak	14
StraitEdge™	
StraitEdge™ Kayak	15
StraitEdge™ Angler Kayak	.16
StraitEdge2™ Kayak	17
StraitEdge™ Canoe	

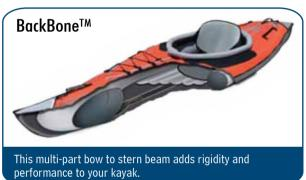
Hula11 SUP	19
BackBone®	21
RapidUp™ Sail	22
Accessories	
Paddles	23
Pumps	
Kayak Carts and Duffels	
Drý Bags	
Skirts, Decks, Lumbar Seat, and Foot Brace	
Boat Care, Anchor, Thigh Straps, Skegs	28
Friday Harbor	
Adventure	30
Commander9	
Commander12	
Summer Shower	33
501111101 5110 NOT	

ADVANCED ELEMENTS DESIGN














SPECIFICATIONS:							
MODEL	LENGTH	WIDTH	WEIGHT	PERSON/S	MAX. CAPACITY	CHAMBERS	FOLDED SIZE
FIREFLY™	7′10"	35"	16 lbs.	1	250 lbs.	3	23" x 18" x 5"
LAGOON 1™	8′4"	34"	21 lbs.	1	250 lbs.	6	29" x 18" x5"
LAGOON 2™	12′	34"	37 lbs.	1 or 2	350 lbs.	8	35" x 19" x 7"
ADVANCEDFRAME ® SPORT	10′5"	32"	26 lbs.	1	250 lbs.	4	30" x 17" x 8"
ADVANCEDFRAME®	10′5"	32"	36 lbs.	1	300 lbs.	7	30" x 17" x 10"
ADVANCEDFRAME ® EXPEDITION	13′	32"	42 lbs.	1	450 lbs.	9	31" x 16" x 10"
ADVANCEDFRAME ® CONVERTIBLE	15′	32"	56 lbs.	1 or 2	550 lbs.	6	35" x 21" x 12"
AIRFUSION™ KAYAK	13′	25"	34 lbs.	1	235 lbs.	7	35" x 21" x 9"
STRAITEDGE™ KAYAK/STRAITEDGE™ A	ANGLER 9'8"	35"	34 lbs./41 lbs.	1	300 lbs.	5	30" x 17" x 10"
STRAITEDGE2™ KAYAK	13′	35"	47 lbs.	1 or 2	500 lbs.	5	39.5" x 18" x 12.75"
STRAITEDGE ™ CANOE	11′	36"	41 lbs.	1 or 2	400 lbs.	7	30" x 17" x 10"
HULA™ 11 SUP	11′	30"	23 lbs.	1	230 lbs.	1	19" x 9" x 34"

CHOOSING YOUR KAYAK



FEATURES: MODEL	Softway C	Migh Stags	Deck Lain Comparible	O.Tigo.	Skg radin	Set Bailing Fin	Say Six	Solge C. Compatible	Zippor Line Thomass / or.	huden.	Ruber M.	Mest Port Handles	Landing po	DUTE 1800	Rouse S	Soing Va.	8050n Voi.	This Holy	2, 10 50/07	Alominos C	Body Papel	POUM Color Com	Rod Hotel infancions	River Class	Cosal Den was	
FIREFLY™			✓	✓	✓						\checkmark	✓	\checkmark	\checkmark	✓	✓		✓	2		✓	✓		1-11		
LAGOON 1 ™	√		✓	✓	√		✓				√	√	✓	√	√	√		✓	3		√	✓		I-II		
LAGOON 2™	✓		✓	√	√		√				√	√	✓	✓	√	√		✓	3		√	✓		I-II		_
ADVANCEDFRAME® SPORT	√		√	√	√			√		√	√	√	√	√	√	√		√	3	√	√	✓		I-II		
ADVANCEDFRAME®	√		√	√	√		✓	✓	√	✓	√	✓	√	✓	✓	✓		✓	3	✓	✓	√		1-11	√	
ADVANCEDFRAME® EXPEDITION	✓		√	√	√		√	✓	✓	√	✓	√	✓	✓	√	√		√	3	√	✓	√		I-II	√	
ADVANCEDFRAME® CONVERTIBLE	√		✓	√	√		✓	✓	√		✓	✓	√	√	✓	✓		✓	3	✓	✓	√		I-II	✓	
AIRFUSION™ KAYAK	✓		✓	✓			✓	✓	✓		✓	√	✓	✓	✓		√	✓	3	√	✓	√		I-II	✓	
STRAITEDGE™ KAYAK/STRAITEDGE™ ANGLER	· /	✓	√	√		✓		✓			✓	✓	✓	✓	✓	✓	✓		2	✓	✓	✓	√	I-III	✓	
STRAITEDGE2™ KAYAK	✓		√	√		✓		✓			✓	√	√	√	√	√	✓		2	√	✓	√	√	1-111	√	
STRAITEDGE™ CANOE	✓			√				✓			✓	✓	✓	✓	✓	✓	✓	✓	2	√	✓	√	√	I-II		
HULA™ 11 SUP				✓	√									✓	√	✓			2			✓		I-III	✓	



The FireFly™ kayak is designed to be a compact recreational inflatable kayak with several unique features that improve the performance and durability. It is the perfect family product for spending time on the water. Whether you are floating rivers or paddling lakes you will appreciate the quality in this stable recreational boat.

PATENTED

SPECIAL FEATURES:

Rigid Bow & Stern: Built-in rigid panels define the bow and stern and improve tracking.

Durable & Light: Unique outer cover provides durability in a lightweight design.

Easy To Set Up: New Twistlok™ valves and high flow Spring™ valves allow for quick setup time.

Hull Design: Landing plate and tracking fin improve performance.



600 D POLYESTER COVER SPRING™ VALVES HEAVY DUTY PVC MAIN CHAMBER RUBBER MOLDED HANDLE **BUNGEE DECK LACING** MESH POCKET

SPECIFICATIONS:

AE1020-Y MODEL

COLOR YELLOW/BLUE

LENGTH 7′10" WIDTH 35"

WEIGHT 16 LBS. (7 KG)

PERSON/S

MAX. WEIGHT 250 LBS. (113 KG)

CHAMBERS

23" X 18" X 5" FOLDED SIZE

INCLUDES:

Carrying Duffel Bag

Repair Kit

Owner's Manual



The New sporty Lagoon $1^{\,\text{TM}}$ kayak is so unique that you will have complete strangers asking questions about it. Its bow and stern have fixed rigid forms that help cut through the waves and keep you on course. It has a inner tube cover for increased rigidity and durability. It has molded rubber-grip handles, bungee deck lacing, padded seat rests, mesh accessory pocket, tracking skeg and foam floor. This multi-use boat is for anyone who enjoys the water. From lakes and mild rivers, to bays and estuaries, it is a delight to get on the water quickly without lugging around a heavy cumbersome hard-shell boat.

PATENTED AND OTHER PATENTS PENDING

SPECIAL FEATURES:

Tube Cover: Inner tube covers add stiffness and abrasion protection.

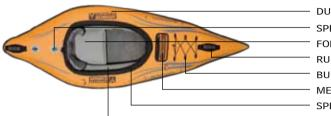
Rigid Bow & Stern: Built-in rigid panels define the bow and stern and improve tracking.

Durable & Light: Unique outer cover provides durability in a lightweight design.

Easy To Set Up: New Twistlok $^{\mathsf{TM}}$ valves and high flow Spring $^{\mathsf{TM}}$ valves allow for quick setup time.

Comfortable: High support seat provides comfort for hours of paddling.

Hull Design: Landing plate and tracking fin improve performance.



DURABLE FABRIC COVER

SPRING MALVE

FOLDING SEAT

RUBBER MOLDED HANDLE

BUNGEE DECK LACING

MESH POCKET

SPLASH DIVERTER

SPECIFICATIONS:

MODEL AE1031-0 COLOR ORANGE/GRAY

LENGTH 8'4" WIDTH 34"

WEIGHT 23 LBS. (10 KG)

PERSON/S

MAX. WEIGHT 250 LBS. (113 KG)

CHAMBERS 6

FOLDED SIZE 29" X 18" X 5"

INCLUDES:

Carrying Duffel Bag

Repair Kit Folding Seat



LAGOON I™ KAYAK

The outside cover of the Lagoon $2^{\,\scriptscriptstyle{\top M}}$ kayak is made with two different materials; the topside is a high denier Polyester with a PVC laminate, while the bottom (Hull) is made with a PVC tarpaulin. "PVC tarpaulin" is made by combining two sheets of PVC with a fabric mesh in the middle. In addition the inner tube is covered with a high density fabric to increase performance and durability. The bow and stern rigid forms are built into the cover, which gives the kayak increased performance on the water.

PATENTED AND OTHER PATENTS PENDING

SPECIAL FEATURES:

Tube Cover: Inner tube covers add stiffness and abrasion protection.


Rigid Bow & Stern: Built-in rigid panels define the bow and stern and improve tracking.

Durable & Light: Unique outer cover provides durability in a lightweight design.

Easy To Set Up: New Twistlok $^{\mathsf{TM}}$ valves and high flow Spring $^{\mathsf{TM}}$ valves allow for quick setup time.

Comfortable: High support seat provides comfort for hours of paddling.

Hull Design: Landing plate and tracking fin improve performance.



SPRING™ VALVE
FOLDING SEAT
SPLASH DIVERTER
BUNGEE DECK LACING
RUBBER MOLDED HANDLES
INNER TUBE COVER
PADDLE HOLDER
MESH POCKET

SPECIFICATIONS:

MODEL AE1033-0 COLOR ORANGE/GRAY

LENGTH 12' WIDTH 34"

WEIGHT 37 LBS. (17 KG)

PERSON/S 1 OR 2

MAX. WEIGHT 350 LBS. (159 KG)

CHAMBERS 8

FOLDED SIZE 35" X 19" X 7"

INCLUDES:

Carrying Duffel Bag

Repair Kit

Folding Seats

Owner's Manual



The AdvancedFrame® Sport is a light-weight and compact version of our popular AdvancedFrame kayak. It sports a large cockpit opening for easy entry and exit. The proven aluminum ribs in the bow and stern provide increased paddling performance in this sporty design.

PATENTED

SPECIAL FEATURES:

Hull Design: Built-in aluminum ribs define the bow and stern and improve tracking.

Durable: 3 layers of material for extreme puncture resistance.

Easy To Set Up: Simply unfold, inflate, and attach the seat.

Style: Looks and paddles similar to a rigid hard-shell kayak, with the portability of an inflatable.

Compact: No roof rack needed! Pack in the trunk of your car or fly it to remote destinations.



MILITARY STYLE VALVE
LARGE STORAGE CAPACITY
ABOVE AND BELOW DECK
OPEN COCKPIT DESIGN
EASE OF ENTRY
RUBBER MOLDED HANDLES
TRACKING FIN

SPECIFICATIONS:

MODEL AE1017-0 COLOR ORANGE/BLUE

LENGTH 10' 5" WIDTH 32"

WEIGHT 26 LBS. (11.8 KG)

PERSON/S 1

MAX. WEIGHT 250 LBS. (113 KG)

CHAMBERS 4

FOLDED SIZE 30" X 17" X 8"

INCLUDES:

Carrying Duffel Bag

Repair Kit

Folding Seat

Owner's Manual





The AdvancedFrame® is a hybrid of a folding frame kayak and an inflatable kayak. Its bow slices through water like a knife and rivals the trackability of hardshell kayaks. The stern acts as a skeg, increasing the tracking performance. It uses extremely durable materials and high-end components. There is plenty of on-board storage room for extended trips. It sets up in just a few minutes and is compact enough to take along on a weekend adventure.

PATENTED

SPECIAL FEATURES:

Hull Design: Built-in aluminum ribs define the bow and stern and improve tracking.

Durable: 3 layers of material for extreme puncture resistance.

Easy To Set Up: PreAssembled at the factory. Simply unfold, inflate and attach the seat.

Comfortable: High support, adjustable padded seat provides comfort for hours of paddling.

Style: Looks and paddles similar to a rigid hard-shell kayak with the portability of an inflatable.



SPECIFICATIONS:

MODEL AE1012-R
COLOR RED/GRAY
LENGTH 10'5"
WIDTH 32"

WEIGHT 36 LBS. (16 KG)

PERSON/S 1

MAX. WEIGHT 300 LBS. (136 KG)

CHAMBERS 7

FOLDED SIZE 30" X 17" X 10"

INCLUDES:

Carrying Duffel Bag

Repair Kit
Folding Seat



The AdvancedFrame® Expedition is a thirteen foot hybrid of a folding frame kayak and an inflatable kayak. There is plenty of on-board storage room for extended trips. It sets up in just a few minutes and is compact enough to take along on a weekend adventure. The increased length adds to the tracking performance and the improved shape increases the hull speed.

PATENTED

SPECIAL FEATURES:

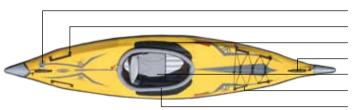
Good Stability: Low center of gravity design provides good stability and easy paddling.

Multiple Chambers: 9 Chambers provide additional buoyancy and unique kayak shape.

Easy To Set Up: New Twistlok ** valves and high flow Spring ** valves allow for quick setup time.

Comfortable: Raised deck and adjustable lumbar seat provides comfort for hours of paddling.

Hull Design: Built-in aluminum ribs define the bow and stern and improve tracking.



SPRING™ VALVE
D-RING TIE DOWN
NEOPRENE PADDLE GUARD
RUBBER MOLDED HANDLE
LUMBAR SEAT
BUNGEE DECK LACING
INFLATABLE COAMING
(For attaching Spray Skirt)

SPECIFICATIONS:

MODEL AE1009-Y COLOR YELLOW/GRAY

LENGTH 13' WIDTH 32"

WEIGHT 42 LBS. (19 KG)

PERSON/S 1

MAX. WEIGHT 450 LBS. (204 KG)

CHAMBERS 9

FOLDED SIZE 31" X 16" X 10"

INCLUDES:

Carrying Duffel Bag Repair Kit

Folding Seat
Owner's Manual





ADVANCEDFRAME® EXPEDITION KAYAK

The AdvancedFrame® Convertible Kayak is a fifteen foot kayak that can be paddled solo or tandem. With the optional single or double decks you can convert your AdvancedFrame® Convertible kayak into a solo or tandem kayak in a matter of seconds. This new design incorporates the rigid bow and stern frame with the versatility of an interchangeable deck.



PATENTED

SPECIAL FEATURES:

Hull Design: Built-in aluminum ribs define the bow and stern and improve tracking.

Durable: 3 Layers of material for extreme puncture resistance.

Easy To Set Up: PreAssembled at the factory. Simply unfold, inflate and attach the seats.

Comfortable: High support, adjustable padded seats provides comfort for hours of paddling.

Versatile: 3 Seat locations allow for paddling solo or tandem.



SPRING™ VALVE
D-RING TIE DOWN
AJUSTABLE BACK SUPPORT
RUBBER MOLDED HANDLE
BUNGEE DECK LACING
PADDLE HOLDERS

SPECIFICATIONS:

MODEL AE1007-R COLOR RED/GRAY

LENGTH 15' WIDTH 32"

WEIGHT 56 LBS. (25 KG)

PERSON/S 1 OR 2

MAX. WEIGHT 550 LBS. (249 KG)

CHAMBERS 6

FOLDED SIZE 35" X 21" X 12"

INCLUDES:

Carrying Duffel Bag

Repair Kit

Folding Seats

Owner's Manual



ADVANCEDFRAME® CONVERTIBLE KAYAK



The AirFusion™ Kayak is designed to rival the performance and speed of skin-on-frame kayaks while simplifying the setup procedure. Its unique design is a fusion of aluminum alloy frame poles and pressurized air tubes which result in a high performance rigid frame system.

PATENT PENDING

SPECIAL FEATURES:

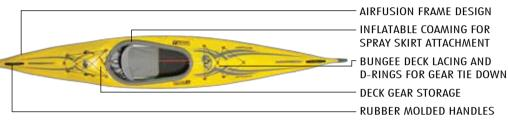
Performance: Aluminum frame, and high pressure air chambers provide a hull speed comparable to a hard-shell.

Quick Set Up: Compared to Frame and Skin Kayaks, high pressure air chambers reduce frame parts for faster set-up time.

Durable: Heavy-duty PVC Tarpaulin material for extreme puncture resistance.

Style: This narrow beam design paddles like a rigid hard-shell kayak.

Portability: No roof rack needed! Pack in the trunk of your car or fly it to remote destinations.



airfusion

SPECIFICATIONS:

MODEL AE1040-Y
COLOR YELLOW/GRAY

LENGTH 13' WIDTH 25"

WEIGHT 34 LBS. (15.4 KG)

PERSON/S

MAX. WEIGHT 235 LBS. (106 KG)

CHAMBERS

FOLDED SIZE 35" X 21" X 9"

INCLUDES:

Carrying Duffel Bag

Repair Kit

Folding Seat

Owner's Manual



AIRFUSION™ KAYAK

Most self-bailing inflatable kayaks are designed for paddling white water. They typically have quite a bit of rocker to allow quick turning and other maneuvers. The StraitEdge $^{\text{TM}}$ Inflatable Kayak is the first to incorporate an aluminum bow and stern frame to improve tracking in open water conditions. The hull design is similar to a hardshell sit-on-top kayak, yet it can be packed away into its duffel bag and paddled in most remote locations. Whether you are storing it in your closet or the trunk of your car, you can be sure that you are always just a few pumps away from your next adventure.

PATENTED

SPECIAL FEATURES:

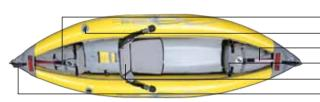
Hull Design: Built-in aluminum ribs define the bow and stern and improve tracking.

Versatile: Set-up as Self-bailing in bigger waves and close ports in calm or cold water.

Easy To Set Up: PreAssembled at the factory. Simply unfold, inflate and attach the seat.

Comfortable: High support, adjustable padded seat provides comfort for hours of paddling.

Durable: Heavy-duty PVC Tarpaulin material for extreme puncture resistance.



- BUNGEE DECK LACING
- SPRING™ VALVE
- STRAITEDGE™ SYSTEM
- ROD HOLDERS
- ADJUSTABLE BACK SUPPORT
- MOLDED RUBBER HANDLE

SPECIFICATIONS:

MODEL AE1006-Y COLOR YELLOW/GRAY

LENGTH 9'8" WIDTH 35"

WEIGHT 34 LBS. (15 KG)

PERSON/S 1

MAX. WEIGHT 300 LBS. (136 KG)

CHAMBERS

FOLDED SIZE 30" X 17" X 10"

INCLUDES:

Carrying Duffel Bag

Repair Kit

Folding Seat



The new StraitEdge™ Angler inflatable kayak has been designed with the needs of the kayak angler in mind. Its wide beam provides maximum stability while bringing in big catches. Multi-layer material, added abrasion pads, and multiple air chambers provide maximum durability for agaressive conditions. Its revolutionary removable mounting rail offers a variety of easy access options. By adding aftermarket rail-mounts you can customize your kayak with rod holders, a fish finder, or other equipment. Other key features include an ultra comfortable high back seat with two rod holders and an inflatable lumbar support for long days on the water, stainless steel d-rings and bungee deck lacing for abundant gear storage, paddle holders, and abrasion pads for extra durability. Combine all of these features with the StraitEdge™ Angler's patented aluminum rib frame technology for superior tracking and you have a kayak that leaves nothing else to say but "FISH ON"!

PATENTED


SPECIAL FEATURES:

Hull Design: Built-in aluminum ribs define the bow and stern and improve tracking.

Versatile: The Accessory Mounting Bar gives the ability to mount aftermarket rod holders. fish finder, and other equipment.

Easy To Set Up: PreAssembled at the factory. Simply unfold, inflate and attach the seat. Comfortable: High support, adjustable lumbar seat provides comfort for hours of paddling.

Durable: Abrasion Pads in high use greas for maximum durability.



ACCESSORY MOUNTING RAIL

SPRING™ VALVE

FRONT AND REAR BUNGEE DECK LACING WITH STAINLESS STEEL D-RINGS

HIGH BACKED SEAT WITH TWO ROD HOLDERS AND INFLATABLE LUMBAR SUPPORT

STAINLESS STEEL D-RINGS FOR DRIFT ANCHOR AND STRINGER ATTACHMENT

SPECIFICATIONS:

MODEL AF1006-ANG

COLOR YELLOW/GRAY/BLACK

LENGTH 9'8" WIDTH 35"

41 LBS. (18 KG) WEIGHT

PERSON/S

MAX. WEIGHT 300 LBS. (136 KG)

CHAMBERS

FOLDED SIZE 30" X 17" X 10"

INCLUDES:

Carrying Duffel Bag

Repair Kit

Lumbar Seat

Owner's Manual

Rod Holders

Accessory Mounting Rail



The StraitEdge2™ Inflatable Kayak is the first tandem sit-on-top inflatable kayak to incorporate an aluminum bow and stern frame to improve tracking in open water conditions. Three seating positions allow for the kayak to be set up in solo or tandem mode.

PATENTED

SPECIAL FEATURES:

Hull Design: Built-in aluminum ribs define the bow and stern and improve tracking. Versatile: Set-up as Self-bailing in bigger waves and close ports in calm or cold water. Easy To Set Up: PreAssembled at the factory. Simply unfold, inflate and attach the seat. Comfortable: High support, adjustable padded seat provides comfort for hours of paddling. Durable: Heavy-duty PVC Tarpaulin material for extreme puncture resistance.



BUNGEE DECK LACING SPRING™ VALVE STRAITEDGE™ SYSTEM ADJUSTABLE BACK SUPPORT ROD HOLDERS MOLDED RUBBER HANDLE

SPECIFICATIONS:

1014-Y MODEL

COLOR YELLOW/GRAY

LENGTH 13′ 35" WIDTH

WEIGHT 47 LBS. (21 KG)

PERSON/S 1 OR 2

MAX. WEIGHT 500 LBS. (227 KG)

CHAMBERS

FOLDED SIZE 39.5" X 18" X 12.75"

INCLUDES:

Carrying Duffel Bag

Repair Kit

Folding Seats

Owner's Manual



The StraitEdge [™] Canoe is designed for improved tracking performance over other inflatable canoes. Our unique bow and stern design incorporates aluminum rib forms, air bags and rigid panels in the side walls. This, combined with a durable outer skin, results in a hybrid canoe with unique paddling performance.

PATENTED

SPECIAL FEATURES:

Hull Design: Built-in aluminum ribs define the bow and stern and improve tracking.

Comfortable: High support, adjustable padded seats provide comfort for hours of paddling.

Easy To Set Up: PreAssembled at the factory. Simply unfold, inflate and attach the seats.

Stable: Wide beam and low center of gravity combine for a very stable paddling experience.

Durable: Heavy-duty Polyester and PVC Tarpaulin material for added durability.



SPRING™ VALVE
ADJUSTABLE HEIGHT SEAT
ALUMINUM RIB BOW AND
STERN BAGS
WELDED SEAMS
ROD HOLDERS
MOLDED RUBBER HANDLE

SPECIFICATIONS:

MODEL AE1008-R COLOR RED/GRAY

LENGTH 11' WIDTH 36"

WEIGHT 41 LBS. (19 KG)

PERSON/S 1 OR 2

MAX. WEIGHT 400 LBS. (181 KG)

CHAMBERS 7

FOLDED SIZE 30" X 17" X 10"


INCLUDES:


Carrying Duffel Bag

Repair Kit

Folding Seats

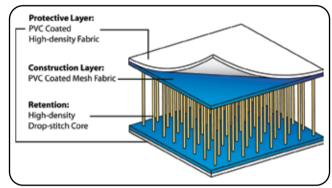






FEATURES:

- High-Pressure Drop-Stiched material allows for ultra stiff performance.
- Double-Action hand pump with Gauge included.
- Raised board tip increases performance.
- Large traction foam area for improved grip and comfort.
- Double layer outer skin for superior durability.
- Light-weight, Compact, and Durable.
- Hi-Quality Duffel Bag.
- Stainless steel D-rings 7 total.



Drop-stitch Construction

SPECIFICATIONS:

MODEL AE1010

COLOR WHITE/ORANGE

LENGTH 11' WIDTH 30"

WEIGHT 23 LBS. (10 KG)

PERSON/S

MAX. WEIGHT 250 LBS. (113 KG) FOLDED SIZE 19" X 9" X 34"

INCLUDES:

Pump with Pressure Gauge Hi-Quality Duffel Bag Repair Kit Valve Adaptor 3 Removable Tracking Fins

Paddle and optional Seat Sold Separately.



"Give your kayak the strength of a spine"

The BackBone® is a bow-to-stern frame for inflatable kayaks, which enhances both rigidity and tracking performance. The BackBone® is designed to be positioned under the inflatable floor and installed prior to inflation of your kayak. Made of high strength anodized aluminum alloy and impact resistant plastic for durable and light weight performance. Sold in four sizes to fit all four AdvancedFrame® kayak models as well as the Lagoon $2^{\,\scriptscriptstyle{\mathsf{TM}}}$.

PATENT PENDING

For use with ADVANCEDFRAME®, ADVANCEDFRAME®

EXPEDITION, ADVANCEDFRAME® CONVERTIBLE AND LAGOON™



AE2023-AFS (sized for the AdvancedFrame® Sport)
Length 79.5"



AE2023-AF1 (sized for the AdvancedFrame®) Length 79.5"



AE2023-AFX (sized for the AdvancedFrame® Expedition) Length 114.5"



AE2023-AFC (sized for the AdvancedFrame® Convertible) Length 126.5"



AE2023-DF2 (sized for the Lagoon 2^{TM}) Length 109.5"



Have you ever had a strong wind to your back and wished you had a sail to help you along the way? The RapidUp $^{\text{TM}}$ Sail is a compact, portable, and easy to set up down-wind sail that rapidly deploys and quickly stows flat on the deck of your kayak. The unique shape of this sail is specially designed to conform to kayak decks and uses a built in non-corroding "spring" frame that gives the RapidUp $^{\text{TM}}$ the ability to "spring" open. Made of high quality, durable rip-stop sail cloth; this sail has adjustable attachments, quick connecting lanyards, d-rings, and a carabiner for easy attachment to multiple deck configurations. So the next time you are out paddling with a good tail wind, just remember, with a quick flip of the RapidUp $^{\text{TM}}$ Sail, you will have that extra push to get you to your next destination.

PATENT PENDING

FEATURES:

- Compact and Portable.
- Unique shape that conforms to kayak decks.
- Non-corroding internal "spring" frame.
- Made of high quality, durable rip-stop sail cloth.
- Rapidly deploys.
- Stows quickly.
- Easy to setup.
- Adjustable attachments for multiple kayak and canoe hardware configurations.
- Stows flat on the deck of the kayak.
- Large central window and two side windows for clear visibility.

• Can be hand-held operated.

• Folds into a disk shape for easy storage.



INCLUDES:

Storage Bag

Instruction Manual

1 Carabiner Base Clip


2 Quick Connect Stabilization Lanvards

1 Quick Connect Dousing Lanyard



RAPIDUP™ SAIL





TWILIGHT TRAVEL PADDLE AE2028

Durable and portable 4-part kayak paddle. Blade: Glass filled Nylon / asymmetrical. Shaft: Aluminum with bonded EVA soft grip. Weight: 2.9 lbs. Length: 230 cm. Packable Length: 25.5" Blade angle: 60 deg. RHC, LHC, and Unfeathered



PACKLITE™ 4-PART PADDLE AE2024

Durable, portable, and very lightweight 4-part kayak paddle. Blade: Glass filled Nylon/asymmetrical. Shaft: Aluminum alloy. Weight: 2 lbs. Length: 230 cm. Packable Length: 25" Blade angle: 60 deg. RHC, LHC, and Unfeathered.



TOURING 4-PART PADDLE AE2015

Portable and lightweight 4-part touring paddle with dihedral blades. Blade: Glass filled Nylon/asymmetrical. Shaft: Aluminum alloy. Weight: 2.7 lbs. Length: 231 cm. Packable Length: 25.5" Blade angle: 60 deg. RHC, LHC, and Unfeathered.



AXIS 230™ 4-PART FIBERGLASS KAYAK PADDLE AE2030

Ultra-light and very stiff, portable touring fiberglass paddle. Blade: Fiberglass (translucent) / asymmetrical. Shaft: Fiberglass Weight: 32 oz. Length: 230 cm. Packable Length: 27.5" Blade angle: 60 deg. RHC, LHC, and Unfeathered.




SUP PADDLE MODEL AE2031

- Heavy-duty paddle grip.
- Easy pin-lock adjustable length from 170-210cm.
- Two part aluminum shaft breaks down to 95cm for maximum portability.
- Unique ribbed blade shape increases stiffness.
- Weight 2 lbs., 10 oz.
- Blade size 16" X 8.5"



Easy adjustable shaft

















KAYAK CART AE3010

The Advanced Elements Kayak Cart is designed to assist in the cumbersome job of moving your kayak to the shoreline. With quick release adjustable straps and pneumatic all-terrain rubber wheels, just simply load up your kayak with gear, strap it to the cart, and head for the water. Once you reach the shoreline, simply fold the cart flat, remove the wheels, and it is ready to be stowed away above or below deck!

FEATURES:

- Strong, light weight aluminum frame collapses flat for maximum portability.
- Durable removable pneumatic rubber wheels.
- Quick release adjustable tie-down straps.
- Flip-out kickstand.
- Durable rubberized kayak pads.
- · Weight of 7 lbs.
- Load Capacity of 200 lbs.







ROLLER DUFFEL BAG AE3003

The perfect kayak travel bag, telescoping handle with skate wheels and mesh paddle pocket. 11" X 18" X 36"

KAYAKPACK AE3011

Make traveling with your Advanced Elements Kayak even easier with the new KayakPack. Made extra large to fit all of our kayak models, the KayakPack has durable, quick release backpack straps that can be stashed away in their own zipped compartment on-the-fly to prevent any unwanted snagging while in transit.

FEATURES

- Made of durable 600 Denier Polyester.
- Extra large size to fit all Advanced Elements models.
- Adjustable quick release backpack straps that stow away in their own compartment.
- Over all dimensions: 38.50"L x 18"H x 12"W








ZIPTOP DECK BAG AE3001 13" X 11" (4 deck clips)



KAYAK CARGO BAG AE3002 15" X 12" X 6" (4 deck clips)



ROLLTOP DRY BAGS



ROLLTOP DECK BAG AE3000

14" X 7" (4 deck clips)




TECHPOUCH™ AE3006

Roll-top, water resistant flexible case. Clips to d-rings for secure placement on the deck of your kayak. Adjustable support allows for upright positioning providing an optimal view of your GPS, cell phone, map, or other device.





AE3005 - **35L** 12" X 28"



ADVANCEDFRAME® CONVERTIBLE

Attach the optional Single Deck or Double Deck kit to create a closed deck kayak. Shown with kayak seat and floor.



SINGLE DECK CONVERSION AE2021

DOUBLE DECK CONVERSION AE2022

PACKLITE SPRAY SKIRT AE2026

Simple light weight design attaches to the inflatable coaming. Designed to fit all Advanced Elements kayaks with an inflatable coaming.



TOURING SPRAY SKIRT AE2007

Designed to keep the bigger waves out and the warmth in on a cold day. Designed to fit all Advanced Elements kayaks with an inflatable coaming.

FEATURES

- Coaming tension bungee for a snug fit onto your kayak
- Adjustable suspender straps
- Quick access mesh pocket
- Safety reflectors
- Welded seams



LUMBAR SEAT AE2013 - Improved Design

High support seat back, with stiffener support rods. Adjustable inflatable lumbar cushion for added supprt. Compatable with AdvancedFrame and StraitEdge models.



INFLATABLE FOOT BRACE

AE2012

Friction fit foot brace. A compact design to provide additional foot brace suppport.



ADJUSTED FOOT PEGS AE2032







RFVIVFX®

Air Dry Water Repellent Spray AE2018 REVIVEX® Air Dry Water Repellent Spray is a high performance formula designed to create instant water repellency on outerwear, footwear and gear. Ideal for all types of breathable garments including those made with GORE-TEX® fabric, eVent and other breathable membranes. Easy to use, just spray on and allow to air dry. No heat setting required. Perfect for synthetic insulated garments, skiwear, leather and fabric footwear, tents, packs, outdoor gear and more! Avaliable in 5 fl. oz.



ZIP CARE™

Liquid Zipper Cleaner & Lubricant AE2020

Zip Care TM is the ultimate zipper care for plastic, nylon or metal zippers. Unique push-pull brush top enables the cleaner to be delivered between the teeth and physically removes harmful dirt, sand, and salt deposits that can jam the zipper. 2 oz. (57q)



UV TECH™

Surface Protectant & Rejuvenator AE2019

UV Tech ™ is a powerful protectant for use on hundreds of items including dry suit seals, kayaks, binocular housings, boat covers, float tubes, waders and a variety of outdoor fabrics and materials. Rejuvenates and beautifies synthetic and natural materials and protects surfaces from sun damage and color fading. Restores gear to its original condition and prolongs gear life. Environmentally friendly formula. 16oz (454g)



CANOE AND KAYAK ANCHOR AE2017

The 3 lbs. Anchor System is a unique folding/locking 4-fluke design. It is great for use with kayaks and canoes and it holds well on most types of bottoms, from sand to rock. The galvanized anchor has a sliding collar which keeps the flukes drawn up tight against shank when stowed and then drops to lock the flukes open when deployed. It is easy to remove the anchor from the water: simply pull and stow!

The Anchor System includes a 3 lbs. collared galvanized grapple anchor, 60 ft of line, carabineer, line float, and a mesh travel bag for both the anchor and the line.



(For use with StraitEdge™ Kayak Model AE1006).



REPAIR KIT AE2027



DEEPWATER REMOVABLE SKEG PACKAGE

AF4001

Take the tracking ability of your Advanced Elements kayak to the next level with the new DeepWater removable skeg package. Simply glue the skeg mounts onto the bottom of your kayak and you are ready to attach the larger skeg for deeper waters, or the smaller skeg for shallower waters.



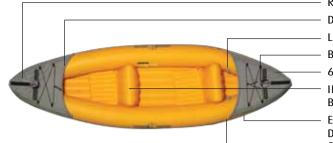


The beautiful San Juan Islands are home to a boating paradise known as Friday Harbor. Fresh air, crystal clear water, and majestic views surround this area and inspire outdoor adventure.

Our Friday Harbor line of boats are built with an abundance of features for performance, and fun for your entire family and friends. They have been designed to meet the needs of recreational users at very attractive price points and are sure to inspire the adventurer in you.



Take the NEW Friday Harbor Adventure Kayak to your favorite paddling spot anywhere in the world. Simply unfold inflate and hit the water. It can be paddled solo or tandem for added versatility. It has a large removable tracking fin that keeps it on course. Rugged fabric decking with drip guards and sturdy grab handles, give this kayak a bold look. Additional bungee deck lacing on the bow and stern provide easy access gear storage.



RUGGED HANDLE DRIP GUARD LARGE BOSTON VALVES BUNGEE DECK LACING

600D POLYESTER DECK
INFLATABLE/ADJUSTABLE HIGH
BACK SEATS (2)

EASY DRAIN FLOOR PLUG FOR DRAINING EXCESS WATER OUT OF THE KAYAK



LARGE REMOVABLE TRACKING FIN: USE IN FLAT WATER FOR ENHACED TRACKING, OR REMOVE FOR WHITE WATER.

SPECIFICATIONS:

MODEL FH202-Y COLOR YELLOW/GRAY

LENGTH 10'7" WIDTH 31"

WEIGHT 21 LBS. (9 KG)

PERSON/S 1 OR 2

MAX. WEIGHT 400 LBS. (181 KG)

CHAMBERS 3

FOLDED SIZE 24" X 14" X 8.5"

INCLUDES:

Repair Kit

Inflatable Seat (2)

Owner's Manual





SUMMER SHOWERS™



FEATURES:

- 1. Premium quality.
- 2. EXTRA large filling valve with convenient twist off cap.
- 3. Velcro straps holds wash cloth, soap, etc.
- 4. Easy to use ON/OFF shower head saves water.



FEATURES:

- 1. Premium quality.
- 2. EXTRA large filling valve with convenient twist off cap.
- 3. Velcro straps holds wash cloth, soap, etc.
- 4. Water temperature gauge.
- 5. Reflective mirror.
- 6. Easy to use ON/OFF shower head saves water.
- 7. Durable 4-layer construction.
- 8. Pocket for soap and shampoo.
- 9. Simply roll up after use for easy storage.

- 5. Durable 4-layer construction.
- 6. Simply roll up after use for easy storage.

3 GALLONS Model SS761



Rubber Handle

Fill Valve

Pocket for Soap and Shampoo with Reflective Mirror

Velcro Strap and D-Ring Tie Downs

Diamond Rip-Stop Print

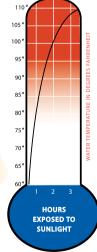
ON/OFF Shower Head

FEATURES:

- 1. Premium quality.
- 2. EXTRA large filling valve with convenient twist off cap.
- 3. Velcro straps holds wash cloth, soap, etc.
- 4. Water temperature gauge.
- 5. Reflective mirror.
- 6. Easy to use ON/OFF shower head saves water.
- 7. Durable 4-layer construction.
- 8. Pocket for soap and shampoo.
- 9. Simply roll up after use for easy storage.

4-LAYER DESIGN







FEATURES: Rubber Handle

- 1. Rugged rip-stop fabric cover.
- 2. Wide handle grip for comfortable transport.
- 3. EXTRA large filling valve with convenient twist off cap.
- 4. Reflective mirror.
- 5. Pockets for soap and shampoo.
- 6. Water temperature gauge.
- 7. Easy to use ON/OFF shower head saves water.
- 8. Velcro straps holds wash cloth, soap, etc.
- 9. Simply roll up after use for easy storage.
- 10. Durable 2-layer construction.



10 GALLONS Model SS763

No waiting in line with the 10 Gallon "Double Header" Summer Shower. Features large capacity reservoir and two extra long shower hoses.



SUMMER SHOWER ENCLOSURE Model SS772

FEATURES:

- 1. Top and bottom air chambers.
- 2. See-thru port hole.
- 3. Tie-down stakes.
- 4. Side entry access.



WATER CARRIER/SINK Model SS770

Spring into action with the new "Pocket Sink". Holds 10 liters of water and great for cleanup or transporting water.





Special Thanks to the following.....

David Pu'u Photography, Gonzalo Alvarinas of GonPhoto Argentina, Berthold Hinrichs, Nic Scruggs, Steven Freed, Bill Cameron, Holly Harris & Chuck Lamb as well as Andy Parkinson, Marty Grabijas, & Jesse Thompson of FishMongolia.com and of course Lee, Bonnie, and Blake!

We would also like to thank all of the AE Forum members for their incredible support!

For a list of Dealers or International Distributors visit www.AdvancedElements.com or call our toll free number.

Paddlesports can be very dangerous and physically demanding. The user of this product should understand that participation in paddlesports may involve serious injury or death. Observe all safety standards whenever using these products. Always wear an approved personal flotation device (PFD).



P.O. BOX 5128 CONCORD, CA 94524

TOLL FREE (866) 262-9076

EMAIL: INFO@ADVANCEDELEMENTS.COM

WWW.ADVANCEDELEMENTS.COM